COMBi-CBE 6000

The innovative Combi-CBE is designed to increase productivity, improve safety and help increase your storage capacity





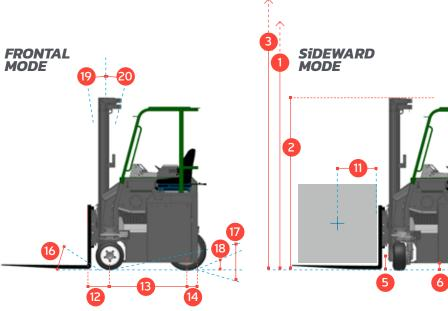


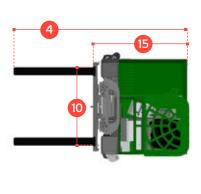


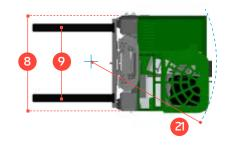




COMBi-CBE 6000







REF	DESCRIPTION	STD. OPTION			
1a	Standard Lift Height	157"	193"	216"	236"
1b	Free Lift Height	0"	52"	60"	67"
2	Height Mast Closed	105"	88"	96"	103"
3	Max. (Mast raised)	190"	228"	251"	270"
4	Overall Length	100"/106"			
5	Ground Clearance Under Mast	5"			
6	Ground Clearance to Wheelbase Center	4"			
7	Height of Overhead Guard	88½"			
8	Width	59"			
9	Outside Spread of Fork Arms	52½"			
10	Track Front	52"			
11	Load Center Distance	24"			
12	Overhang Front	11"			
13	Wheel Base	42"			
14	Overhang Back	6"/9"			
15	Length From Face of Fork	59"/ 62"			
16	Approach Angle	30°			
17	Ramp Angle	15°			
18	Departure Angle	30°			
19	Forward Tilt	3°			
20	Backward Tilt	5°			
21	Minimum Outside Radius	55"			
Α	Capacity	5,000 lbs / 6,000 lbs			
В	Unladen Weight	14,500 lbs / 15,450 lbs			
C	Maximum Ground Speed	7 mph			
D	Grade-ability	10%			
E	Battery Capacity	48 V / 930 Ah			

MIII +i	Directional	



Features Include:

- +/- 4" side shift
- Load sensing steering
- 4-Way lever positioning of wheels
- System Communication via CAN-BUS
- Multi-directional operation
- 2 Wheel Electric Drive

Powered by AC Technology

Distributed by:

Protected by Design Registration Copyright: European Community No.: 000725668-0001|US No.: D579, 624| Canadian No.: 123292|Australian No.: 318370| Russian Federation No.: 70814 |Korean No.: 30-0516087| Japanese No.: 1330896|Taiwan No.: D126056| Chinese No.: ZL200730329732.6

COMBILIFT HAS A POLICY OF CONTINUOUS PRODUCT DEVELOPMENT AND RESERVES THE RIGHT TO ALTER SPECIFICATIONS WITHOUT PRIOR NOTICE. SPECIFICATIONS AND/OR DIMENSIONS MAY VARY FROM THOSE ILLUSTRATED IN SOME COUNTRIES

G

AC Electric Traction Motor x 2

AC Electric Pump Motor

16 x 7 - 10.5 Front Tire x 2

22 x 10 x 16 Rear Tire x 1

Fork Section

Standard Color

Suspension Seat

48 V / 7 HP

48 V / 19 HP

5" x 2" x 42"

OD 16" / Width 7"

OD 22" / Width 10"

Green and Gray

Grammer MSG 65